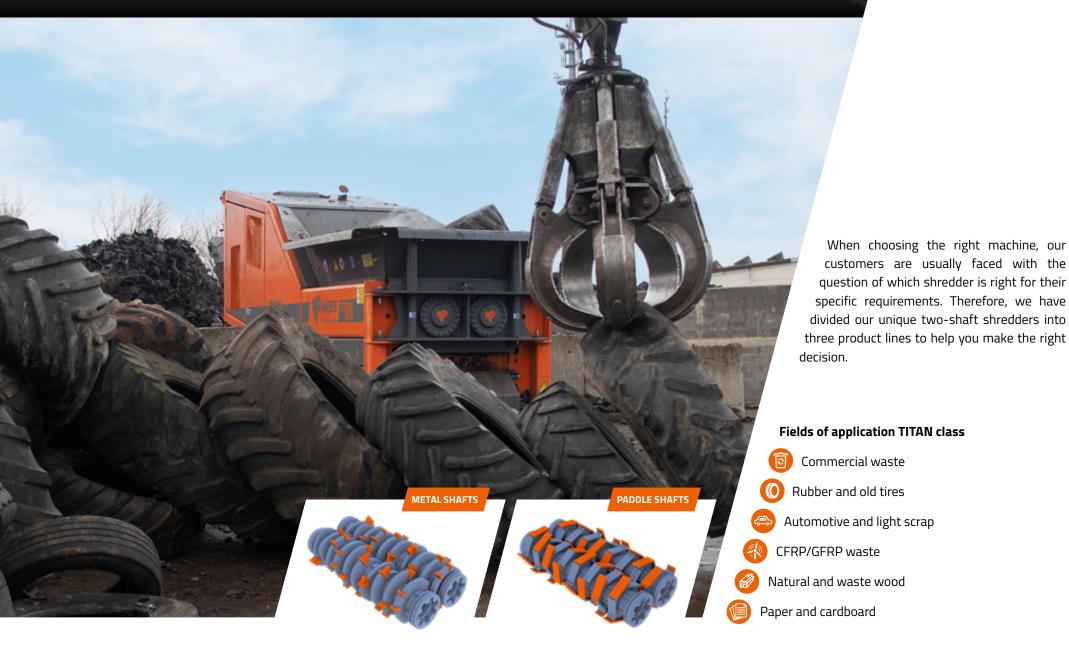


OUR SHREDDERS OF THE ARJES HEAVY-DUTY CLASS






PRODUCT LINE **TITAN**

The heavy-duty class is all about the heaviest chunks and the most demanding applications. Where many throw in the towel, we take on the challenge and seek to satisfy with a competitively superior range of applications. Especially companies that have to process a huge amount of waste products on a daily basis find themselves at home within this price range. Our mobile shredders are available in two versions and include, as standard series, a crawler track system. The TITAN shredders are equipped with a revolutionary quick change shaft system, an innovative SCU control as well as specifically designed shafts that meet the most challenging requirements.

Alternatively, the ARJES heavy-duty class also offers the possibility of using a stationary electric or diesel version, in which the two-shaft shredders convince with maximum efficiency. The system is divided into a drive and control unit and can be integrated into existing recycling plants or used as a stand-alone machine.

There are countless applications for the treatment of domestic and commercial waste as well as the shredding of rubber and old tires, car scrap, light scrap, CFRP and GFRP waste, natural wood, old waste, paper, and cardboards.



TITAN 900 MOBILE HEAVY-DUTY CLASS



REVERSIBLE FAN

Included! Self cleaning CLEANFIX fan for ideal air circulation and dirt reduction in the engine compartment



SHREDDING UNIT

Large-volume hopper and two shaft system with quick change cassette





SCU CONTROL SYSTEM

Including **remote control** and predefined shredding programs that adjust rotation and speed of shafts



CRAWLER CHASSIS

Included!

Guaranteed high mobility on uneven surfaces





DIMENSIONS	
Version	Crawler track system
Length (mm)	11,000 / 11,000 (transport)
Width (mm)	3,000/3,000 (transport)
Height (mm)	4,200/3,700 (transport)
Total weight (kg)	35,000

DRIVE	EU / US	ROW**
Engine (Volvo Penta)	TAD 1385 VE	TAD 1650VE-B
Emission standard	EU Stage V / EPA Tier IV	Stage III A
Power (kW / HP)	405/550	
Fuel capacity (I)	800	
Gearbox	Bonfiglioli	

DISCHARGE BELT	
Discharge height (mm)	3,500
Width (mm)	1,200
Included	Height adjustable overbelt magnet

SHREDDING UNIT	
Hopper volume (m³)	5
Shaft length (mm)	2,500
Shaft diameter (mm)	860
Weight (kg / cassette)	7,650
Rotation speed (rpm)	45





Easy maneuvering and transportability

The standard crawler track system stands for optimal mobility at the application site of the shredder and guarantees a quick and trouble-free loading onto a low-loader.



Quick change system for tool shafts

The easy and time-saving installation and dismounting of the pair of shafts guarantees a smooth operation and minimizes maintenance and repair efforts at the shredding shafts.



Hydraulically adjustable side combs

To determine the final output grain size, the combs can be closed or opened. In this way, the throughput of the shredder is adjusted to the material and the customer's requirements.



off-grid operations

plants according to customer

requirements

DIMENSIONS		
Version	Stationary	
Shredding Unit		
Length (mm)	4,700 / optional belt le	ength
Width (mm)	3,000	
Height (mm)	3,100 / 4,300 (incl. ho	pper extension)
Control Unit		
Length (mm)	3,500	
Width (mm)	2,300	
Height (mm)	2,700	
Total weight (kg)	19,000 (shredding unit without belt) 7,000 (power unit)	
DRIVE		
Engine	Electric	Diesel*
Power (kW)	2 x 250	405
Gearbox	Bonfiglioli	
SHREDDING UNIT		
Hopper volume (m³)	5	
Shaft length (mm)	2,500	
Shaft diameter (mm)	860	
Shaft diameter (mm) Weight (kg / cassette)	7,650	





Separate drive and control unit

By the separation of shredding unit and power unit with a distance of 6 meters maximum, vibrations are reduced significantly. Furthermore, less dust and dirt get into the control system.



Quick change system for tool shafts

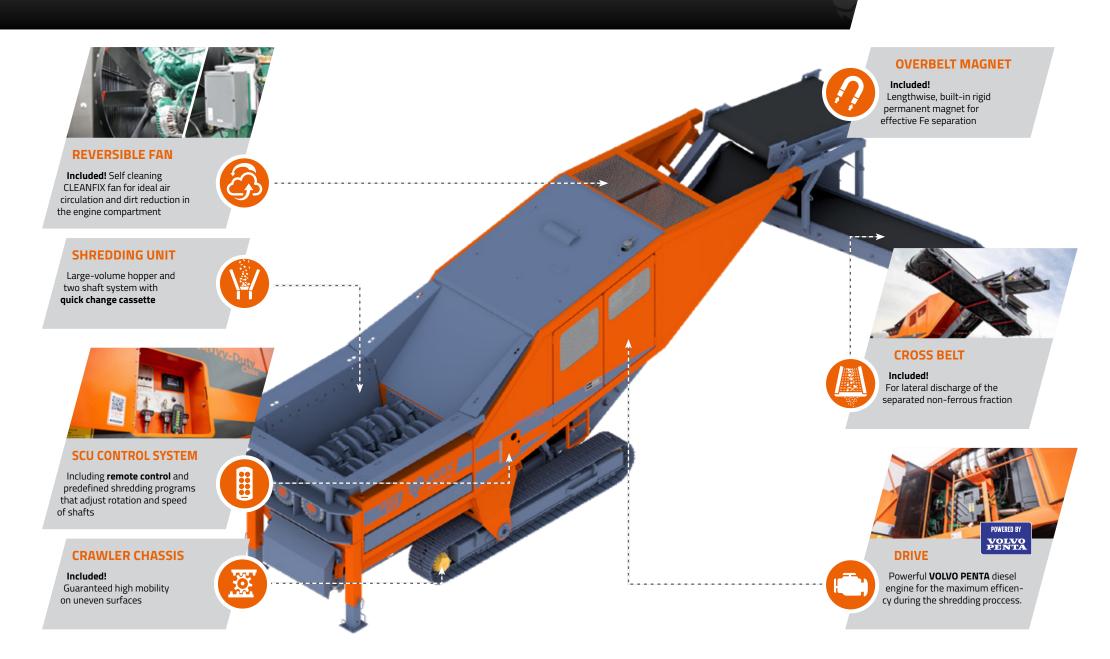
The innovative quick change cassette enables maintenance, processing and change of the shaft type within no time, so an almost interruption-free operation is ensured.



Hydraulically adjustable side combs

The adjustment of the output grain size is made by the opening or closing of the side combs. This adaptability makes it possible to detemine the throughput of the shredder according to material and customer requirements.

TITAN 950 MOBILE HEAVY-DUTY CLASS



DIMENSIONS	
Version	Crawler track system
Length (mm)	13,000 / 13,000 (transport)
Width (mm)	5,700/3,000 (transport)
Height (mm)	4,300/3,700 (transport)
Total weight (kg)	38,500

DRIVE	EU / US	ROW**
Engine (Volvo Penta)	TAD 1385 VE	TAD 1650VE-B
Emission standard	EU Stage V / EPA Tier IV	EU Stage III A
Power (kW/HP)	405/550	
Fuel capacity (I)	800	
Gearbox	Bonfiglioli	

DISCHARGE BELT	
Discharge height (mm)	3,500
Width (mm)	1,000 (non-ferrous fraction/cross belt) 1,400 (ferrous fraction/discharge belt)
Included	Cross belt and lengthwise magnet
SHREDDING UNIT	
11	_

SHREDDING UNIT	
Hopper volume (m³)	5
Shaft length (mm)	2,500
Shaft diameter (mm)	860
Weight (kg / cassette)	7,650
Rotation speed (rpm)	45





Easy maneuvering and transportability

The crawler track system contained in the scope of supply guarantees ideal mobility on site and enables easy loading on a low-loader.



Quick change system for tool shafts

Thanks to our quick change cassette, different types of shafts can be changed and maintenance work can be carried out easily to continue operation as quickly as possible.



Automatic pressure controlled damping system

In case of too much resistance, the side combs retract inwards and outwards hydraulically. This prevents damage to the shredding unit and regulates the size of the shredded material.

TITAN 950 e-pu/d-pu stationary heavy-duty class



SHREDDING UNIT

Specially reinforced volume hopper and two-shaft system with quick change cassette (optional hopper elevation)



OVERBELT MAGNET

Optional!

Height-adjustable permanent magnet for effective Fe separation

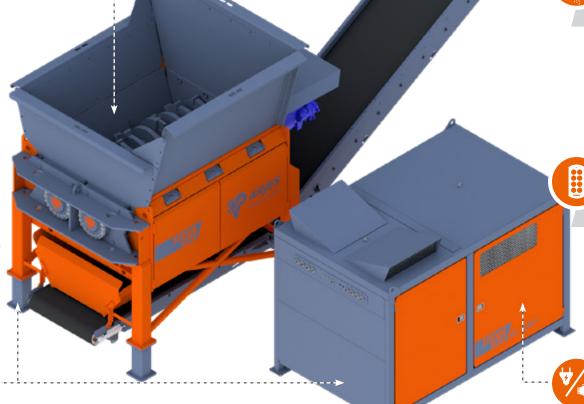




STATIONARY

Used as an invidual machine or optional integration in recycling plants according to customer requirements







Optional!

Conveyor belt for efficient material discharge according to customer requirements

CONTROL SYSTEM


Operation via **remote control** and optional integration into complete systems possible according to customer requirements



DRIVE (e-pu/d-pu)

Two powerful **electric motors** or one **diesel engine** for off-grid operations

DIMENSIONS		
Version	Stationary	
Shredding Unit		
Length (mm)	4,500 / optional belt l	ength
Width (mm)	3,000	
Height (mm)	3,000 / 4,200 (incl. ho	ppper extension)
Control Unit		
Length (mm)	3,500	
Width (mm)	2,300	
Height (mm)	2,700	
Total weight (kg)	23,000 (shredding unit without belt) 7,000 (power unit)	
DRIVE		
Engine	Electric	Diesel*
Power (kW)	2 x 250	405
Gearbox	Bonfiglioli	
SHREDDING UNIT		
Hopper volume (m³)	5	
Shaft length (mm)	2,500	
Shaft diameter (mm)	860	
Weight (kg / cassette)	7,650	





Separate drive and control unit

The separate positioning of shredding and control components in a maximum distance of 6 meters reduces vibrations that act on the control system.



Quick change system for tool shafts

Easy installation and dismounting of the tool shafts within a very short time makes it easy to maintain, refurbish and change the shafts with an almost uninterrupted operation.



Hydraulically damped side combs

For particularly large and heavy metal parts, the suspension of the hydraulically side combs is located above the shafts, these are automatically folded out in the event of excessive resistence.



ARJES GmbH

Borntalstraße 9 D-36460 Krayenberggemeinde

info@arjes.de

 info@arjes.de

www.arjes.de

Your local dealer



CONVINCING ARGUMENTS FOR OUR HEAVY-DUTY CLASS

- Best price-performance ratio in its class Including standard attachments* (e.g. overbelt magnet)
- 2 Largest range of applications
 Processing of many types of material with the toughest requirements
 (such as car bodies, commercial waste, AG/EM tires, railway sleepers etc.)
- Revolutionary shaft quick change system

 Shortens maintenance times, refurbishment and changing of the different shaft types for almost uninterrupted operation
- 4 Maximum mobility in every situation
 Standardized track system* and cost-effective transportation
- Innovative SCU plug and play control
 Predefined shredding programs that control rotation and speed of shafts
 for user-friendly operability

*only available for mobile machines